

# TOWELFOLDING MACHINE 900-1200 PIECES / HOUR

TOLON



#### **JOINT CONVEYOR**

✓ Single conveyor option of less space




## START BY HAND AND SOILED SORTING BUTTON

- √Start by time
- √ Start by hand sensor
- ✓ Continuous operation



- ✓ Soiled collection section
- ✓ Soiled sorting button





#### 12 DIFFERENT BLADE POSITIONS

#### MAX. DIMENSION 1200x1900

- √15 cm
- √17.5 cm
- √20 cm
- √22.5 cm
- √25 cm
- √27.5 cm
- √30 cm
- √32.5 cm
- √35 cm
- √37.5 cm
- √40 cm
- √42.5 cm. Possibility to adjust according to these dimensions.





#### 1. CROSS FOLDING

√Thanks to reverse motor and air curtain the first cross fold is done always at the same point and perfectly.





#### 2. CROSS FOLDING

√Thanks to reverse motor and folding blade the second cross fold is done always at the same point and perfectly.





#### **SLIDING RAIL TYPE STOCKING UNITS**

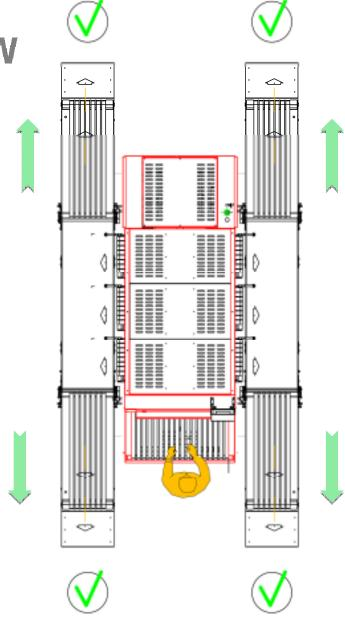
- ✓ Standard 3, optionally 4 stocking units
- ✓Via sliding rail system the towels proceed to the packing platform 90 degrees erected without change





# VARIABLE STOCKING UNIT ACCORDING TO WORK FLOW

✓ Variable stocking unit positioning in correlation with the work flow of your laundry



# ILLUSTRATED VISUAL EXPOSITION AND SINGLE TOUCH PROGRAM START



- ✓Illustrated touch screen easily traceable by any operator
- ✓ Shortcut buttons for frequently used programs and instructions
- √10 different language choices







### ILLUSTRATED VISUAL EXPOSITION AND SINGLE TOUCH PROGRAM START

✓Illustrative choosing possibility of 13 different folding patterns

✓ Illustrative or by touch adjusting possibility on program basis according to towel type








#### **ENGINE ROOM**

- ✓A lean design to be easily understood by any technician.
- ✓ Easy dismantling and placement of every piece provides a media of rapid service.





#### **ELECTRIC BOARD**

✓A lean design to be easily understood by any electrician.





### TOLON PROVIDES PROBLEM FREE AND LONG LASTING SOULUTIONS FOR YOUR LAUNDRY



